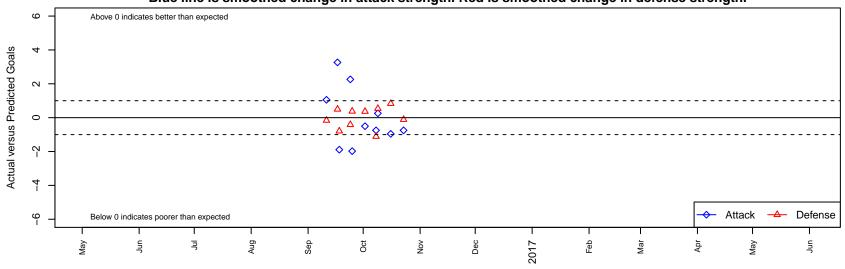
RSF Attack Academy I B01

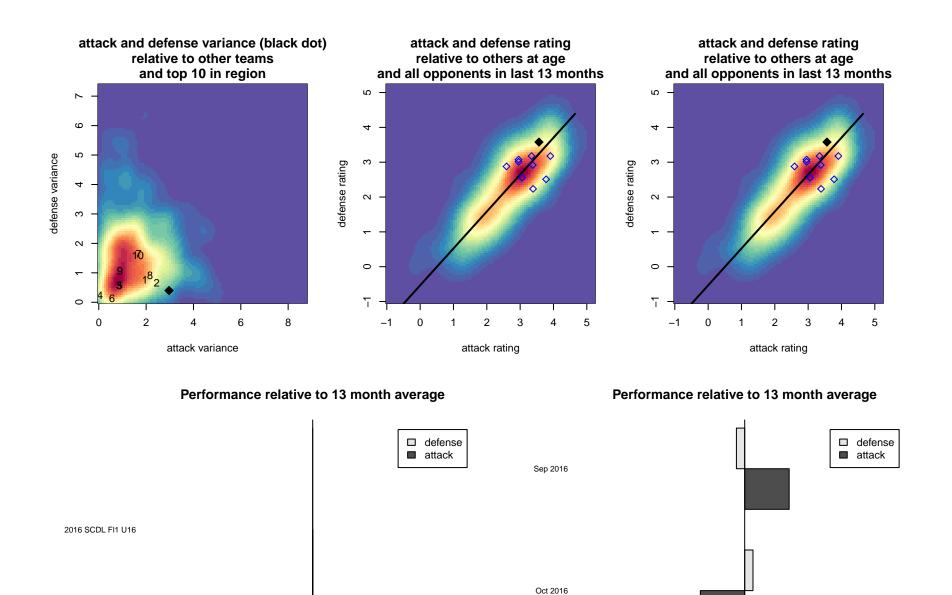
, CAS B01 total strength=1830 attack=35.32 defense=35.79 fall league = SCDL FI1 U16 alt names used: RSF Attack B01 Academy I Venues played: 2016 SCDL FI1 U16

RSF Attack Academy I B01

Dots are actual minus expected GF (blue circles) and GA (red triangles).

Blue line is smoothed change in attack strength. Red is smoothed change in defense strength.

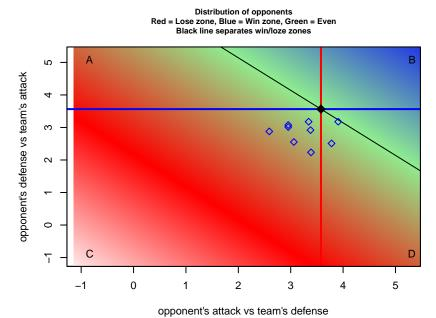




T

average number of goals per game relative to expected

average number of goals per game relative to expected



olot. A=Neither has attack advantage, B=Opponent has both attack and defense advantage, C=Opponent has both attack and defense disadvantage, D=Both have

date	home		away		venue	pred.home	pred.away
2016-10-23	San Diego SC Academy Navy B01	1	RSF Attack Academy I B01	3	2016 SCDL FI1 U16	0.89	3.75
2016–10–16	Laguna United Blue B01	0	RSF Attack Academy I B01	1	2016 SCDL FI1 U16	0.83	1.96
2016-10-09	Del Mar Sharks White B01	0	RSF Attack Academy I B01	2	2016 SCDL FI1 U16	0.54	1.74
2016–10–08	RSF Attack Academy I B01	3	San Diego SC Academy Navy B01	2	2016 SCDL FI1 U16	3.75	0.89
2016-10-02	Temecula Valley Hawks B01	1	RSF Attack Academy I B01	1	2016 SCDL FI1 U16	1.36	1.50
2016-09-25	RSF Attack Academy I B01	0	California Football Academy B01	0	2016 SCDL FI1 U16	1.98	0.38
2016-09-24	RSF Attack Academy I B01	5	Strikers FC Irvine Black B01	1	2016 SCDL FI1 U16	2.74	0.58
2016-09-18	RSF Attack Academy I B01	1	Strikers FC Mission Viego B01	2	2016 SCDL FI1 U16	2.89	1.20
2016-09-17	Irvine Slammers B01	0	RSF Attack Academy I B01	5	2016 SCDL FI1 U16	0.49	1.74
2016-09-11	RSF Attack Academy I B01	3	San Diego Surf SC Academy Select B01	1	2016 SCDL FI1 U16	1.94	0.84